

ORKING TOGETHER FO G REAT





do routine screenings at this age to

make sure students can hear properly.

You can also request a hearing test if

child has frequent ear infections and

there's a problem, the nurse will sug-

Make it a fun part of your youngster's

home in her backpack each day. You could pretend the contents are a

brought you a "gift" to open. Display-

ing excitement about her hard work

shows you value her efforts at school.

Give your child a peek at what you do

on the job. You might read him a nice

email from your boss or a compliment

from a customer about a project you

worked on. Or act out a typical day. If

you're a cashier, give him play money,

let him "shop" in your "store," and

'The richness I achieve comes from

nature, the source of my inspiration."

"ring up" his purchases.

Worth quoting

Claude Monet

Just for fun

Mary: Neither.

I write with a

pencil!

routine to share what she brings

"treasure" to explore or that she's

What do you do all day?

gest following up with your doctor.

**Backpack check** 

you have a concern (example: your

seems to have trouble hearing). If

**Testing little ears** It's normal for schools to Mono County Office of Education - Dr. Stacey Adler First 5 Mono County

# Read aloud every day

Children who are read to daily have larger vocabularies and better reading comprehension skills. Reading aloud to your youngster is also a great way to bond with her. Consider these tips.

#### Add drama

Where the story calls for it, growl like a bear, wiggle your eyebrows, or use a funny voice! Hamming it up engages your little one's imagination and adds to the entertainment. Plus, your actions

give words meaning. If you shrug your shoulders when the character does, your child gets an instant example of the word shrug.

### **Inspire discussions**


Ask open-ended questions about the book. You might invite your youngster to make predictions: "What do you think the bear will do when he sees the picnic?" Or ask her to think of similarities between the story and her life. She may say, "I've got a loose tooth just like the girl in the book!" This gets her

### **Building-block engineer**

Although your child may not realize it, he thinks like an engineer every time he builds with blocks. You can help him use engineering skills to build his tallest tower yet.

Encourage him to experiment with different sizes, shapes, and arrangements of blocks. How can he create a sturdy base that supports a taller tower? Help him count the levels as he tries. How many floors can he stack before the structure topples?


When it does fall, it's time to redesign his tower and test it again. With each new design, your child will learn more about what makes a building strong.♥



involved-and boosts her understanding of the story line.

### Offer a variety

Kids love to hear the same story over and over-it's comforting, and they like being able to recognize words. That's fine, but also include new books to expose your little one to more plots, facts, and vocabulary. Try varying the reading level, too. Listening to more challenging books—both fiction and nonfiction—will help your youngster grow as a reader.♥



### HTY VEELS

# A stick-with-it kid

Perseverance is a big idea for a little one! These kid-friendly activities will help your child understand that sticking with a challenging task pays off.

The "almost there" board. Try

this idea when your youngster is working toward a goal (say, catching a ball). Let him draw a row of 5 boxes on a sheet of paper and number them 1-5. Help him write one step toward the goal in each box, each a little harder than the previous one.

Examples: "Catch a ball that someone rolls to me." "Catch a

## **Nighty-night:** A bedtime routine

A regular bedtime ritual provides cues that help your youngster fall asleep and get the rest she needs so she can concentrate at school. Try these ideas.


**1.** Together, make a list of screen-free, quiet activities to switch to at least an hour before bed (color, do a puzzle). Choose one from the list each night.

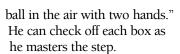
2. Have your child draw a "map" for going to bed. She could chart her route to the tub for bath time, then to her bedroom for pajamas, and into bed for a story. Let her follow her map every night to keep the routine predictable.

**3.** Cap off bedtime with your youngster's favorite way to say goodnight. Maybe she likes to snuggle while you sing a lullaby, or she might tuck in a stuffed animal before kissing you goodnight.♥

#### UR PURPOSE To provide busy parents with practical ways to promote school readiness, parent involvement, and more effective parenting. Resources for Educators, a division of CCH Incorporated 128 N. Royal Avenue • Front Royal, VA 22630 800-394-5052 • rfecustomer@wolterskluwer.com www.rfeonline.com ISSN 1540-5567

© 2017 Resources for Educators, a division of CCH Incorporated





"Can-do" badges. After your child accomplishes something he's been working on, such as learning all the letters of the alphabet, let him decorate a paper plate with a picture of his achievement. Display his "badge" on his bedroom door, and add more as he meets new goals. When the going gets tough, have him look at the badges and tell the story of how he earned each one. He'll remind himself that he's a "can-do" kid!♥

## Practice fine-motor skills

My daughter Brianna sees an occupational therapist to improve fine-motor skills she needs for tasks like using a pencil, tying her shoes, and zipping her jacket. Last week, her OT gave us a list of clever exercises to do at home.



Brianna's favorite is the boat race. She puts two toy boats in a sink full of water and squirts them with a spray bottle to make them sail

across the "pond." Right now she needs both hands to squeeze the nozzle, but as her muscles get stronger, her goal is to use one hand.

To build finger coordination, Brianna enjoys threading pipe cleaners through the holes in a small colander. She also likes to link paper clips—so far she has made bracelets, necklaces, and even bookmarks.

Yesterday my other daughter asked to practice with Brianna. The activities are fun for both kids, and I figure the more fine-motor practice, the better.♥

## Too much computer?

**Q:** *My* son *Luke* loves my laptop and wants to play on it instead of doing other things. How much is too much?

A: Your son is growing up in a world where computer knowledge is important. But he also needs to have non-screen experiences as well as time to run and play.

Try giving your child a specific limit: "You can use the computer until dinner is ready." Consider making a rule about how many minutes he can have per day.

Also, you might encourage projects that your youngster can start on the computer and continue offline. Perhaps you could search the Internet with him to find

directions for creating simple origami animals and then make some together. Or let him write a letter and print



it out to illustrate, sign, and mail. Doing hands-on activities like these will add learning to the time your child does spend on the computer.♥

